ESTD-April 1, 1986 Phone: (033) 2411-6711

# **NETAJI NAGAR COLLEGE FOR WOMEN**

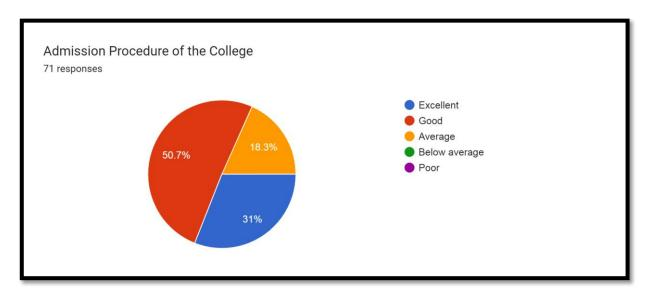


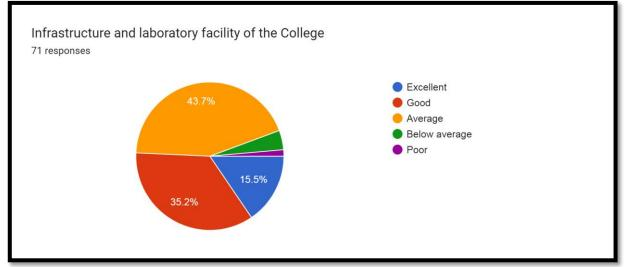
## REACCREDITED BY NAAC WITH GRADE B\*

170/13/1, Netaji Subhas Chandra Bose Road Regent Estate, Kolkata-700 092

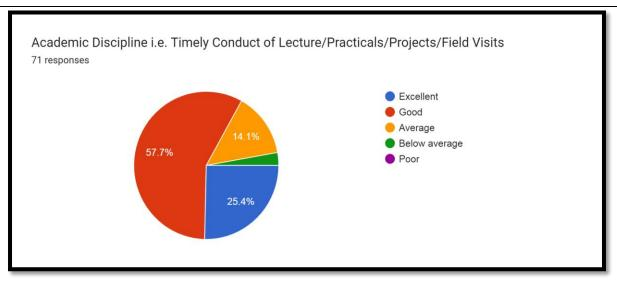
E-mail: netajinagarwomen@yahoo.com Website: www.netajinagarcollegeforwomen.in

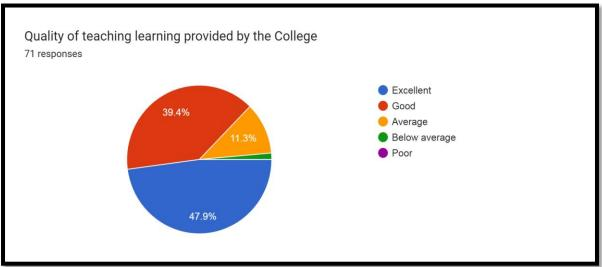
#### PARENTS FEEDBACK (2022-23)

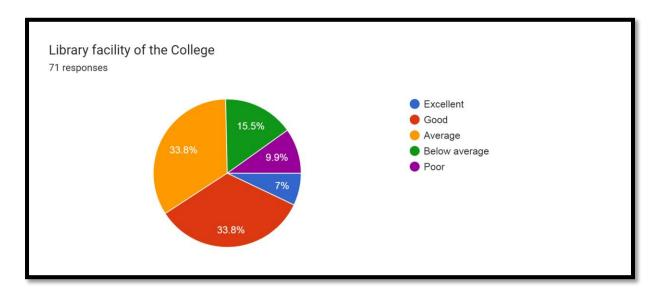




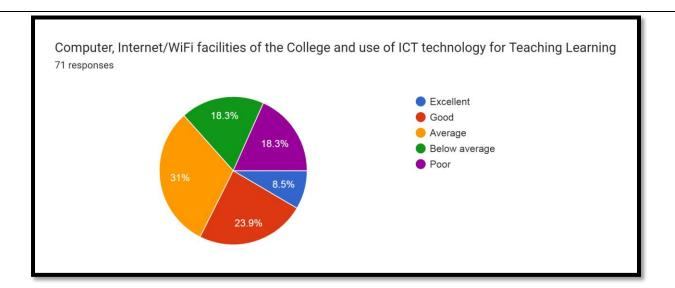


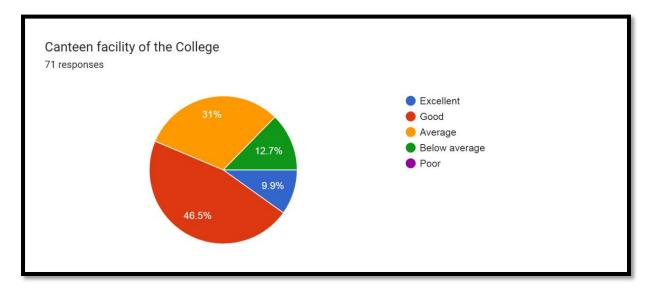


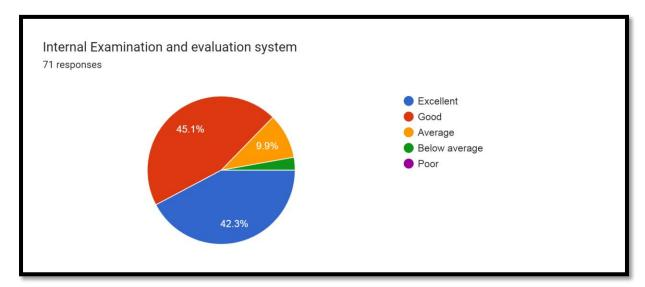




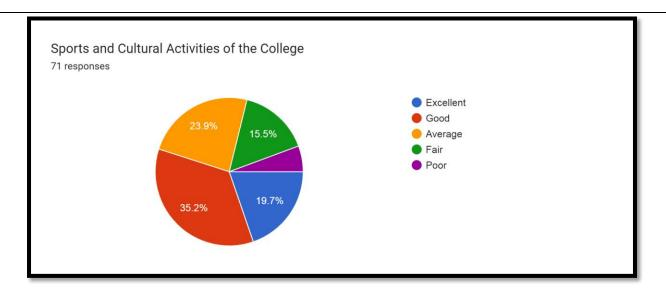


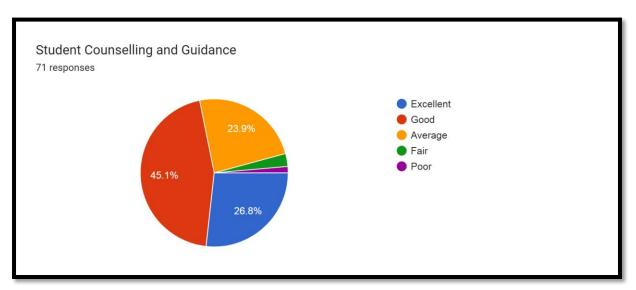














#### FEEDBACK ANALYSIS REPORT AND ACTION TAKEN-PARENT FEEDBACK 2022-23

#### **ANALYSIS REPORT**

### Feedback responses of Seventy One (71) Parent in (%)

SI	Attributes	Excellent	Good	Average	Below	Poor
No.					Average/Fair	
1.	Admission Procedure	31	50.7	18.3	0	0
2.	Infrastructure and laboratory	15.5	35.2	43.7	4.2	1.4
	facility					
3.	Academic Discipline	25.4	57.7	14.1	2.8	0
	(Timely Conduct of					
	Lecture/Practicals/Projects/Fiel					
	d Visits)					
4.	Quality of teaching learning	47.9	39.4	11.3	1.4	0
5.	Library facility	7	33.8	33.8	15.5	9.9
6.	Computer, Internet/WiFi	8.5	23.9	31	18.3	18.3
	facilities					
7.	Canteen facility	9.9	46.5	31	12.7	0
8.	Internal Examination and	42.3	45.1	9.9	-	0
	evaluation system					
9.	Sports and Cultural Activities	19.7	35.2	23.9	15.5	5.6
10.	Student Counselling and	26.1	45.1	23.9	2.8	1.4
	Guidance					

#### **ACTIONS TAKEN**

- 1. Two computers have been provided at library for student usage along with one Xerox Copier.
- 2. Various competitive cultural programmes (like debate, mehendi, alpana etc.) have been organized.
- 3. New washrooms for our students has been constructed.



# NETAJI NAGAR COLLEGE FOR WOMEN 170/13/1 N.S.C BOSE ROAD, REGENT ESTATE, KOLKATA Re-Accredited by NAAC with Grade B+ with CGPA of 2.58

Students Feedback (2022-23)

## NETAJI NAGAR COLLEGE FOR WOMEN, KOLKATA-92

## **INTERNAL QUALITY ASSURANCE CELL (IQAC)**

#### STUDENTS FEEDBACK FORM

This questionnaire has been designed by IQAC, Netaji Nagar College for Women, Kolkata to seek a feedback from the students to strengthen the quality of teaching-learning environment.

Tick  $(\checkmark)$  the appropriate choice for each point.

	Teachers of the department	Below Avg	Avg	Good	Very Good	Excellent
		1	2	3	4	5
1.	Punctuality in classes					
2.	Regularity in taking classes					
3.	Completes syllabus of course in time					
4.	Shares the answer of class tests					
5.	Shows the evaluated answer books					
6.	Helps students by providing study material					
7.	Helps students in realizing career goals					
8.	Inspire students for ethical conduct					
9.	Availability of teachers in laboratory					
10.	Helping the students in conducting experiments					

	Library and office	Below Avg 1	Avg 2	Good 3	Very Good 4	Excellent 5
1.	Library Resources (required no. of books)					
2.	Library services					
3.	Cooperation from Library Staff					
4.	Availability of Reading Space					
5.	Cataloguing and arrangement system of books					
6.	Availability of Xerox facility					
7.	Cooperation from office staff					

		Other Facilities	Below Avg 1	Avg 2	Good 3	Very Good 4	Excellent 5
	1.	Availability of Pure Drinking Water					
1	2.	Availability of Clean Washrooms					

#### Suggestions if any,

- Regarding Library:
- Regarding Co- curricular activities:
- Regarding Sports Facilities:

NAME (optional):

Class: Roll No:



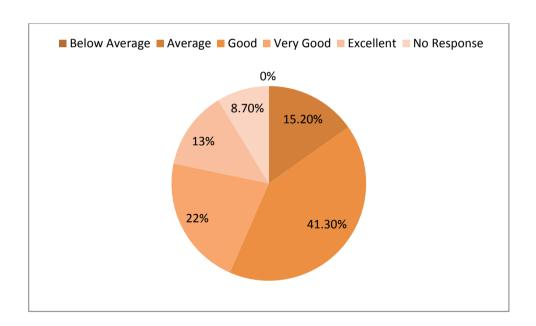
# **Student Feedback (2022-2023)**

## <u>Total number of Responses=92</u>

## **Teachers of the department:**

## 1. Punctuality in classes:

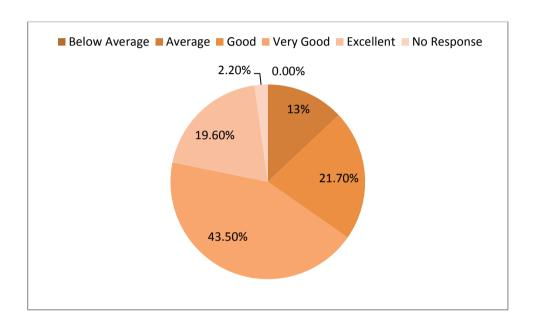
Choice of Response	Response	Response%
Below Average	0	0%
Average	14	15.20%
Good	38	41.30%
Very Good	20	22%
Excellent	12	13%
No Response	8	8.70%





## 2. Regularity in taking classes:

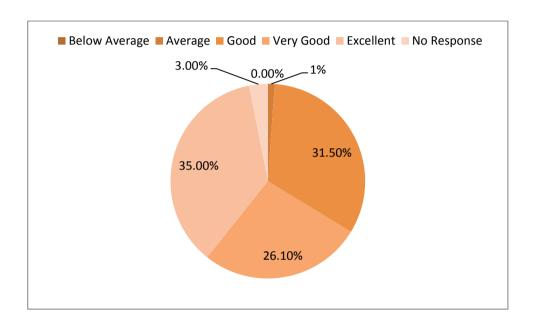
Choice of Response	Response	Response%
Below Average	0	0.00%
Average	12	13%
Good	20	21.70%
Very Good	40	43.50%
Excellent	18	19.60%
No Response	2	2.20%





## 3. Completes syllabus of course in time

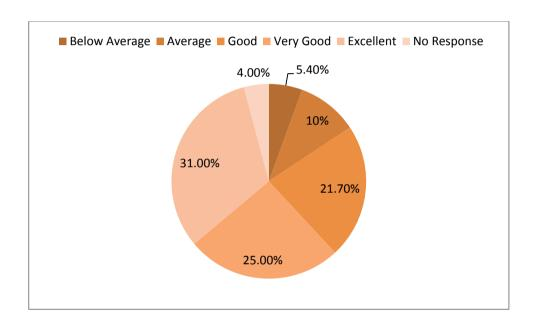
Choice of Response	Response	Response%
Below Average	0	0.00%
Average	1	1%
Good	29	31.50%
Very Good	24	26.10%
Excellent	35	35.00%
No Response	3	3.00%





#### 4. Shares the answer of class tests:

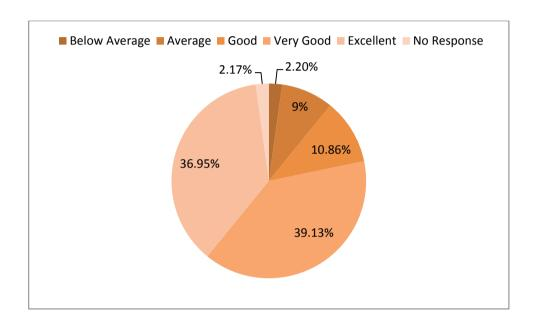
Choice of Response	Response	Response%
Below Average	5	5.40%
Average	9	10%
Good	20	21.70%
Very Good	23	25.00%
Excellent	31	31.00%
No Response	4	4.00%





#### 5. Shows the evaluated answer books:

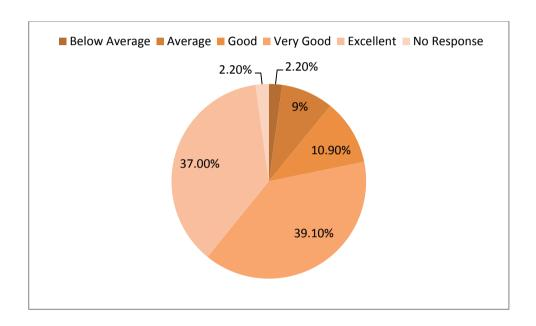
Choice of Response	Response	Response%
Below Average	2	2.20%
Average	8	9%
Good	10	10.86%
Very Good	36	39.13%
Excellent	34	36.95%
No Response	2	2.17%





## 6. Helps students by providing study material:

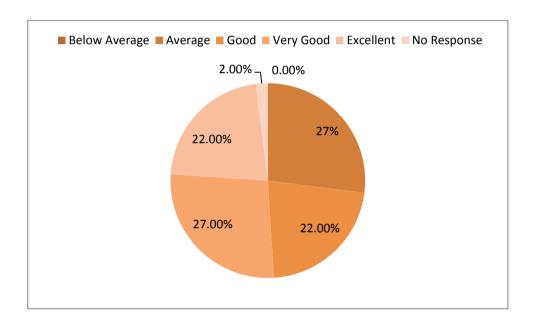
Choice of Response	Response	Response%
Below Average	0	2.20%
Average	25	9%
Good	20	10.90%
Very Good	25	39.10%
Excellent	20	37.00%
No Response	2	2.20%





## 7. Helps students in realizing career goals

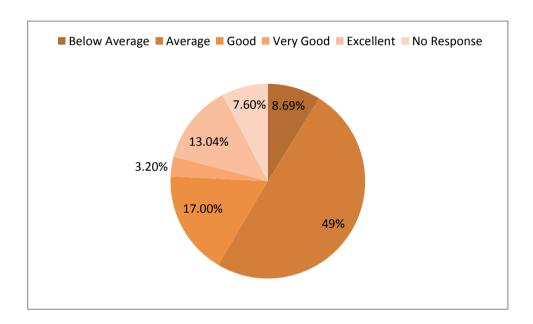
Choice of Response	Response	Response%
Below Average	8	0.00%
Average	45	27%
Good	17	22.00%
Very Good	3	27.00%
Excellent	12	22.00%
No Response	7	2.00%





## 8. Inspire students for ethical conduct:

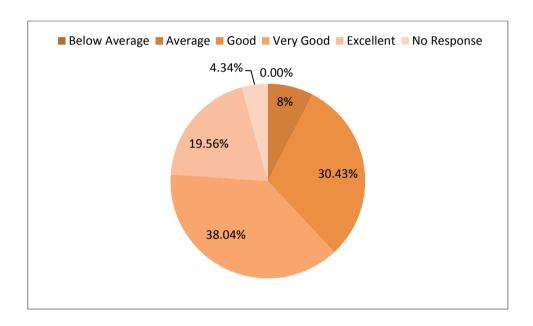
Choice of Response	Response	Response%
Below Average	5	8.69%
Average	18	49%
Good	34	17.00%
Very Good	17	3.20%
Excellent	16	13.04%
No Response	2	7.60%





## **9.** Availability of teachers in laboratory

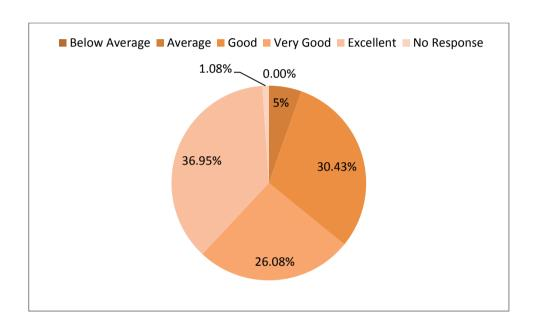
Choice of Response	Response	Response%
Below Average	0	0.00%
Average	7	8%
Good	28	30.43%
Very Good	35	38.04%
Excellent	18	19.56%
No Response	4	4.34%





## 10. Helping the students in conducting experiments:

Choice of Response	Response	Response%
Below Average	0	0.00%
Average	5	5%
Good	28	30.43%
Very Good	24	26.08%
Excellent	34	36.95%
No Response	1	1.08%

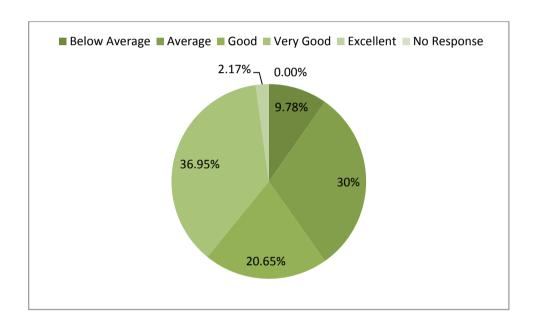




## **Library and Office**

## 1. Library Resources (required no. of books):

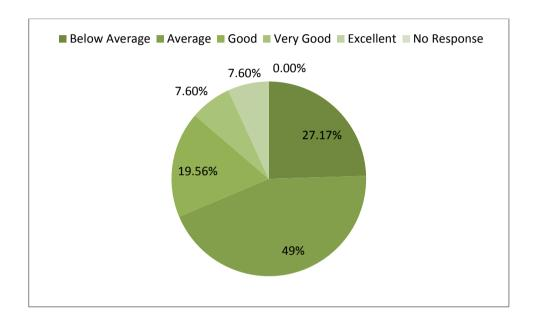
Choice of Response	Response	Response%
Below Average	9	9.78%
Average	28	30%
Good	19	20.65%
Very Good	34	36.95%
Excellent	2	2.17%
No Response	0	0.00%





## 2. Library services:

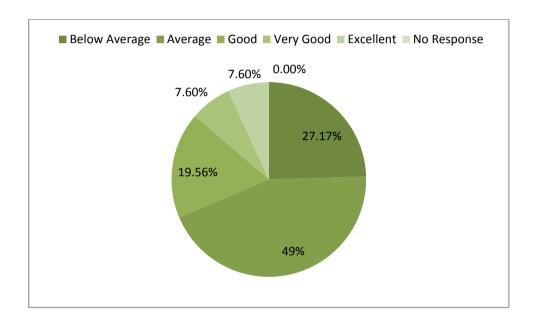
Choice of Response	Response	Response%
Below Average	25	27.17%
Average	45	49%
Good	18	19.56%
Very Good	7	7.60%
Excellent	7	7.60%
No Response	0	0.00%





## 3. Cooperation from Library Staff

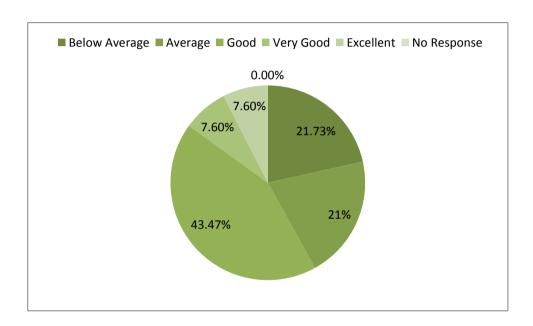
Choice of Response	Response	Response%
Below Average	20	21.73%
Average	19	21%
Good	40	43.47%
Very Good	10	7.60%
Excellent	2	7.60%
No Response	1	0.00%





## 4. Availability of Reading Space

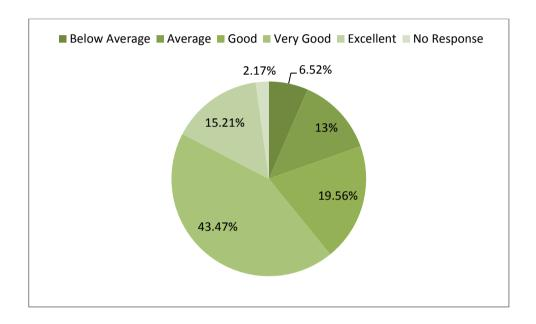
Choice of Response	Response	Response%
Below Average	6	21.73%
Average	12	21%
Good	18	43.47%
Very Good	40	7.60%
Excellent	14	7.60%
No Response	2	0.00%





## 5. Cataloguing and arrangement system of books:

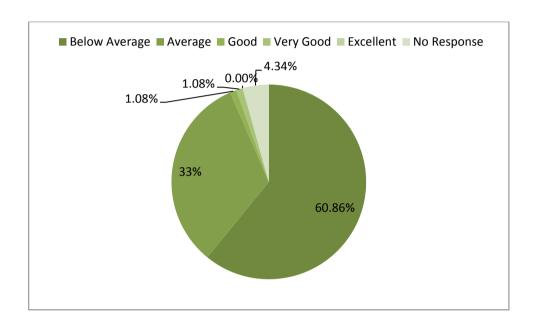
Choice of Response	Response	Response%
Below Average	2	6.52%
Average	10	13%
Good	15	19.56%
Very Good	45	43.47%
Excellent	15	15.21%
No Response	5	2.17%





## 6. Availability of Xerox facility

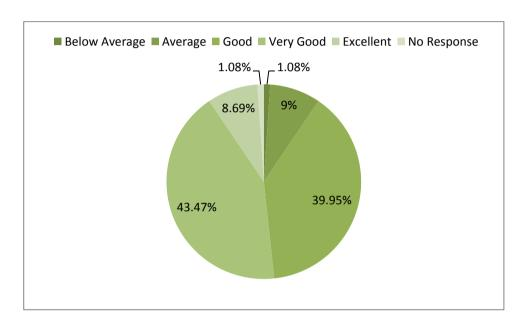
Choice of Response	Response	Response%
Below Average	56	60.86%
Average	30	33%
Good	1	1.08%
Very Good	1	1.08%
Excellent	0	0.00%
No Response	4	4.34%





## 7. Cooperation from office staff

Choice of Response	Response	Response%
Below Average	1	1.08%
Average	8	9%
Good	34	39.95%
Very Good	40	43.47%
Excellent	8	8.69%
No Response	1	1.08%

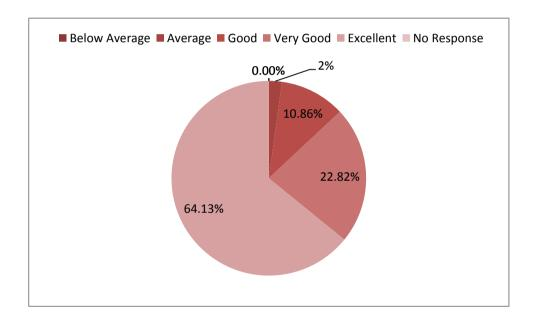




## **Other Facilities:**

## 1. Availability of Pure Drinking Water

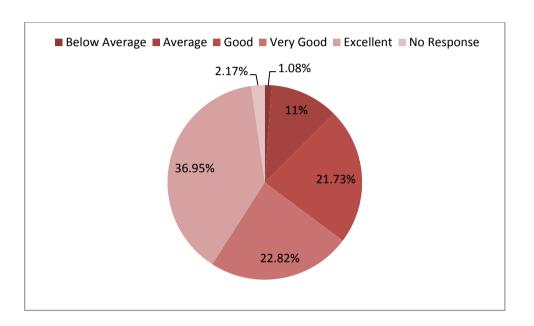
Choice of Response	Response	Response%
Below Average	0	0.00%
Average	2	2%
Good	10	10.86%
Very Good	21	22.82%
Excellent	59	64.13%
No Response	0	0.00%





## 2. Availability of Clean Washrooms

Choice of Response	Response	Response%
Below Average	1	1.08%
Average	10	11%
Good	20	21.73%
Very Good	34	22.82%
Excellent	25	36.95%
No Response	2	2.17%





ESTD-April 1, 1986 Phone: (033) 2411-6711

## **NETAJI NAGAR COLLEGE FOR WOMEN**



#### REACCREDITED BY NAAC WITH GRADE B\*

170/13/1, Netaji Subhas Chandra Bose Road Regent Estate, Kolkata-700 092 E-mail: netajinagarwomen@yahoo.com

E-mail: netajinagarwomen@yahoo.com Website: www.netajinagarcollegeforwomen.in

# Feedback Analysis Report and Action Taken Student Feedback

Feedback data was collected from B.A./B.Sc. Sixth semester students using Feedback form prepared by IQAC of the College. A total number of 92 respondents submitted their feedback on various teaching learning aspects, library and office and other associated facilities. The choices were Below Average, Average, Good, Very Good and Excellent. The feedback collected was analyzed and represented in tabular form along with pie and bar diagrams. The detailed topic wise analysis given below:

#### **Teaching Learning Aspects**

#### **Punctuality in classes:**

Average- 15.2 %, Good- 41.30 %, Very Good – 22.0 %, Excellent – 13.0 %

#### Regularity in taking classes:

Average- 13%, Good -21.7 %, Very Good- 43.5 %, Excellent – 19.6 %

#### Completes syllabus of course in time:

Average- 1%, Good-31.5%, Very Good-26.10%, Excellent- 35.0%

#### Shares the answer of class tests:

Average-10.0%, Good- 21.7 %, Very Good-25.00%, Excellent- 31.00 %

#### Shows the evaluated answer books:

Average-9.0%, Good- 10.86 %, Very Good-39.13%, Excellent- 36.95 %

#### Helps students by providing study material:

Average- 9.00 %, Good- 10.9%, Very Good -39.10 %, Excellent- 37.00 %

#### Helps students in realizing career goals:



Average-27.0 %, Good- 22.0%, Very Good -27.0 %, Excellent- 22.0 %

Inspire students for ethical conduct:

Average – 49.0 %, Good- 17.0 %, Very Good- 3.2 %, Excellent - 13.04 %

Availability of teachers in laboratory:

Average- 8.0 %, Good- 30.43 %, Very Good - 38.04 %, Excellent- 19.56 %

Helping the students in conducting experiments:

Average-5.0 %, Good- 30.43 %, Very Good- 26.08 %, Excellent - 36.95 %

## **Library and Office**

#### Library Resources (required no. of books):

Average-30.0 %, Good- 20.65 %, Very Good- 36.95 %, Excellent – 2.17 %

#### **Library services:**

Average- 49.0 %, Good- 19.56 %, Very Good- 7.60 %, Excellent – 7.6 %

#### **Cooperation from Library Staff**

Average- 21.0 %, Good- 43.47 %, Very Good- 7.60 %, Excellent – 7.6 %

#### **Availability of Reading Space**

Average- 21.0 %, Good- 43.47 %, Very Good- 7.60 %, Excellent – 7.6 %

#### Cataloguing and arrangement system of books:

Average- 13.0 %, Good- 19.56 %, Very Good- 43.47 %, Excellent – 15.21 %

#### **Availability of Xerox facility**

Average- 33.0 %, Good- 1.08 %, Very Good- 1.08 %, Excellent – 0.0 %

#### Cooperation from office staff

Average- 9.0 %, Good- 39.95 %, Very Good- 43.47 %, Excellent – 8.69 %

#### Other Facilities:

#### **Availability of Pure Drinking Water**

Average- 2.0 %, Good- 10.86 %, Very Good- 22.82 %, Excellent – 64.13 %



#### **Availability of Clean Washrooms**

Average- 11.0 %, Good- 21.73 %, Very Good- 22.82 %, Excellent – 36.95 %

#### **ACTION TAKEN**

- 1. Hand book of values is prepared and uploaded in College website. Various commemorative days and events are celebrated. Students participated in various seminars/workshop organized by the College.
- 2. More class tests were conducted with adequate coverage of all the units of the curriculum.
- 3. Students participated in various career counseling programme organized in collaboration with Anudip Foundation for Social Welfare and Frankfin India.
- 4. Slow learners along with bright students are provided with study materials.
- 5. Mentoring classes were conducted in both online and offline mode.
- 6. More toilets for girls have been constructed und RUSA2.0 fund.
- 7. Any grievances from students were properly addressed through Grievance Redressal Committee of the College.

ESTD-April 1, 1986 Phone: (033) 2411-6711

# **NETAJI NAGAR COLLEGE FOR WOMEN**

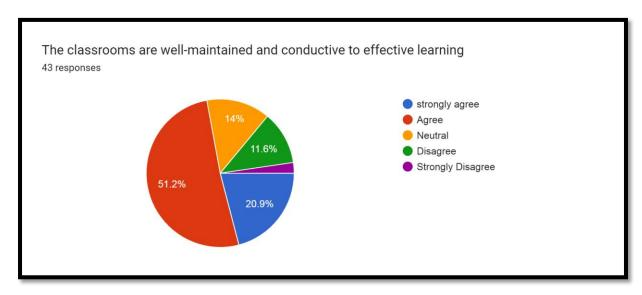


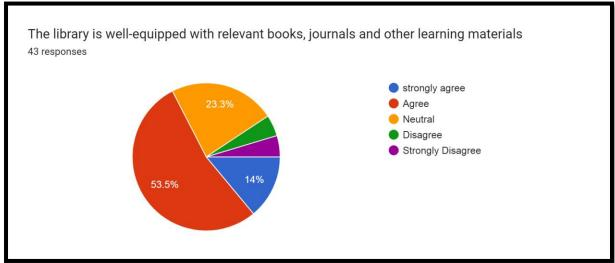
#### REACCREDITED BY NAAC WITH GRADE B\*

170/13/1, Netaji Subhas Chandra Bose Road Regent Estate, Kolkata-700 092 E-mail: netajinagarwomen@yahoo.com

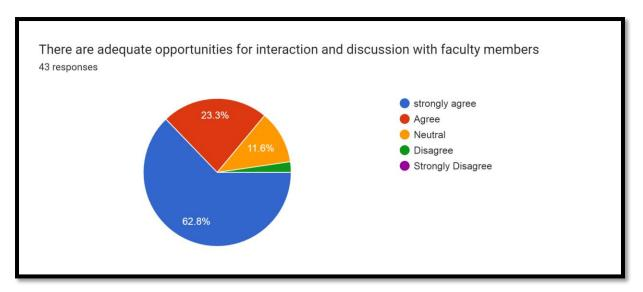
E-mail: netajinagarwomen@yahoo.com
Website: www.netajinagarcollegeforwomen.in

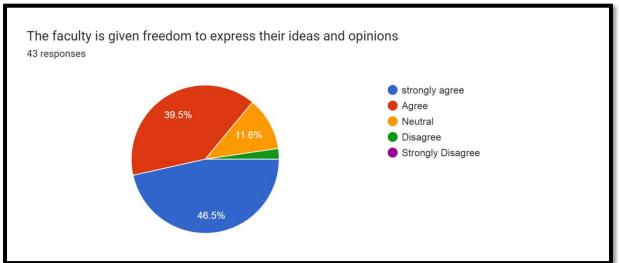
#### **TEACHERS FEEDBACK (2022-23)**

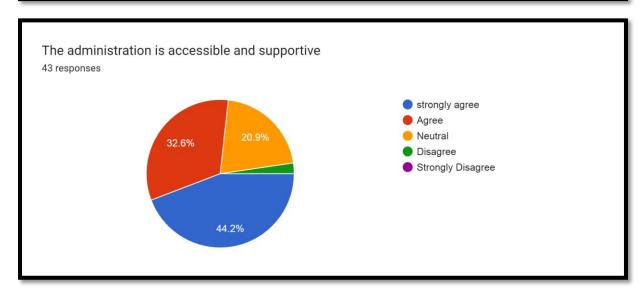




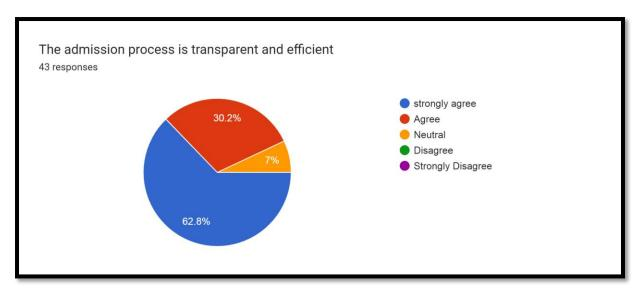


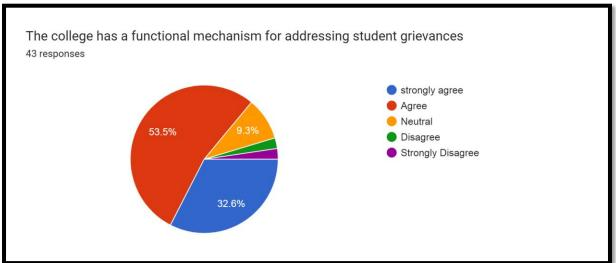


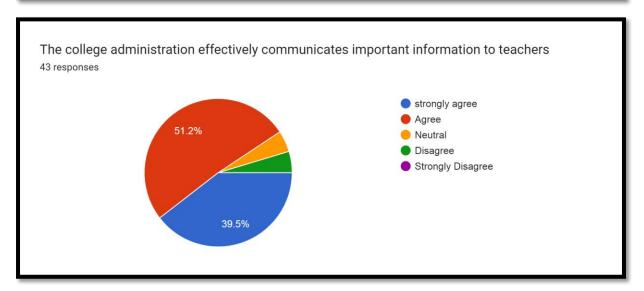




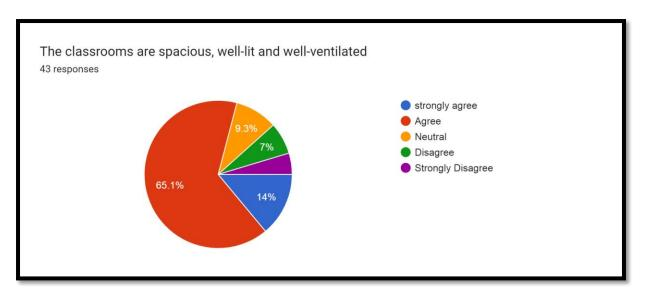


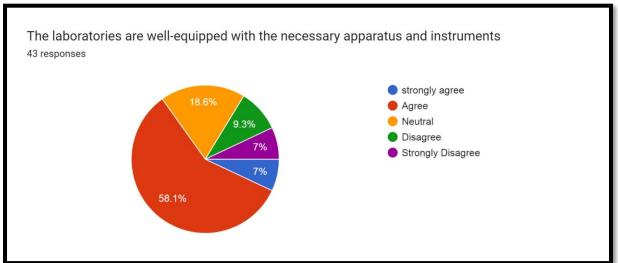


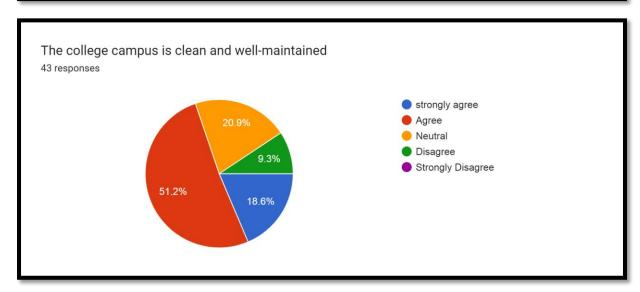




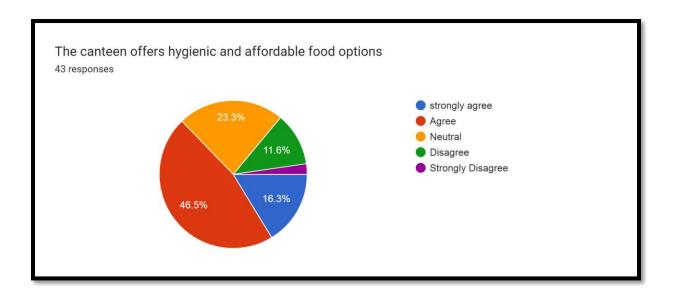














# FEEDBACK ANALYSIS REPORT AND ACTION TAKEN-TEACHERS FEEDBACK 2022-23 ANALYSIS REPORT

#### Feedback responses of Forty three (43) Parent in (%)

Sl No.	Questions	Strongly Agree	Agree	Neutral	Disagree	Strongly Disagree
1.	The classrooms are well- maintained and conductive to effective learning	20.9	51.2	14	11.6	2.3
2.	The library is well-equipped with relevant books, journals and other learning materials	14	53.5	23.3	4.6	4.6
3.	There are adequate opportunities for interaction and discussion with faculty members	62.8	23.3	11.6	2.3	0
4.	The faculty is given freedom to express their ideas and opinions	46.5	39.5	11.6	2.3	0
5.	The administration is accessible and supportive	44.2	32.6	20.9	2.3	0
6.	The admission process is transparent and efficient	62.8	30.2	7	0	0
7.	The college has a functional mechanism for addressing student grievances	32.6	53.5	9.3	2.3	2.3
8.	The college administration effectively communicates important information to teachers	39.5	51.2	2.3	2.3	0
9.	The classrooms are spacious, well-lit and well-ventilated	14	65.1	9.3	7	4.6
10.	The laboratories are well- equipped with the necessary apparatus and instruments	7	58.1	18.6	9.3	7
11.	The college campus is clean and well-maintained	18.6	51.2	20.9	9.3	0
12.	The canteen offers hygienic and affordable food options	16.3	46.5	23.3	11.6	2.3

#### **ACTIONS TAKEN**

- 1. Plantation programme is held at regular basis.
- 2. Construction of new building is completed to meet the need for adequate space.
- 3. Library is equipped with KOHA and N-List subscription has been purchased.



ESTD-April 1, 1986 Phone: (033) 2411-6711

# **NETAJI NAGAR COLLEGE FOR WOMEN**

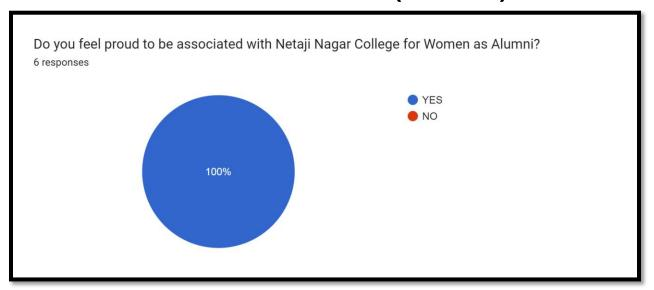


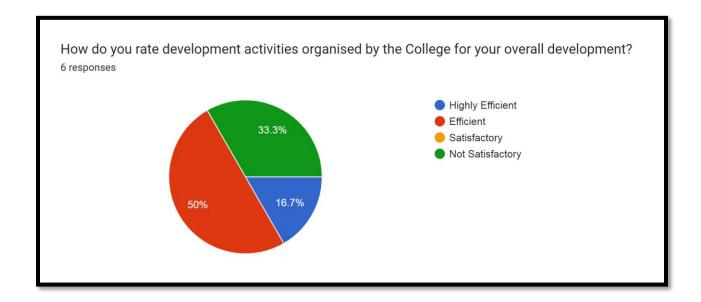
#### REACCREDITED BY NAAC WITH GRADE B\*

170/13/1, Netaji Subhas Chandra Bose Road Regent Estate, Kolkata-700 092

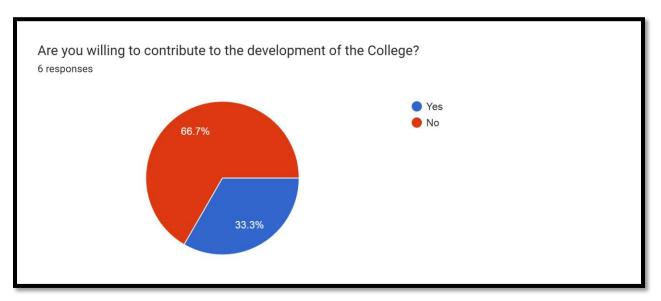
E-mail: netajinagarwomen@yahoo.com Website: www.netajinagarcollegeforwomen.in

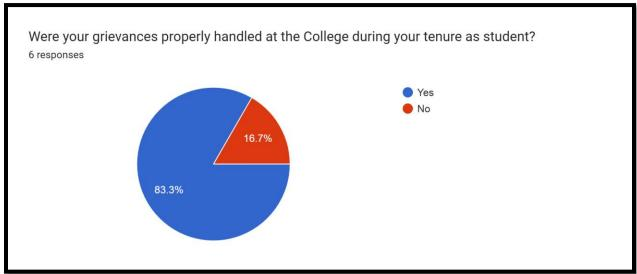
# **ALUMNI FEEDBACK (2022-23)**

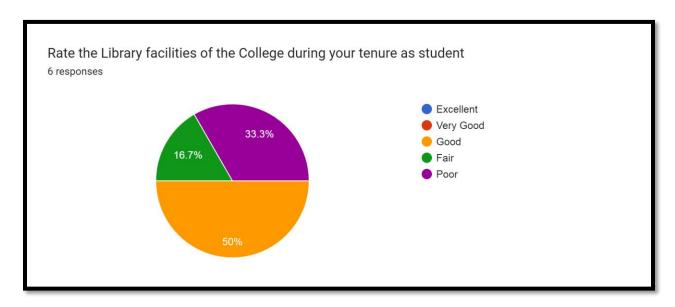




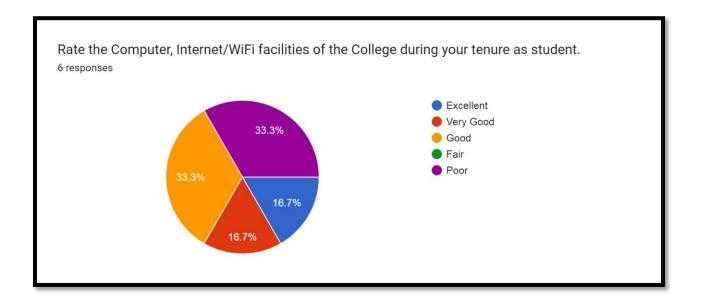


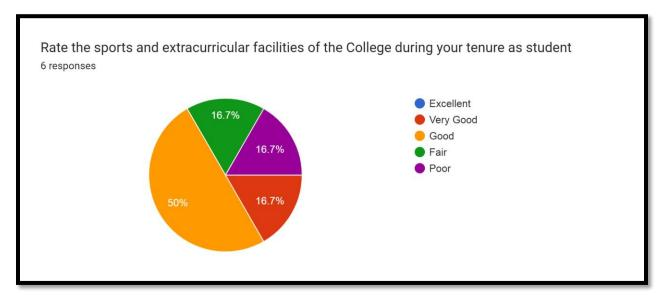


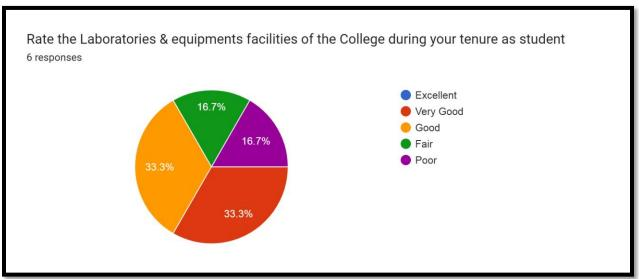




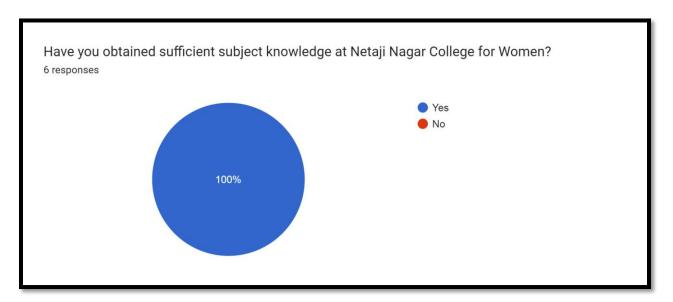


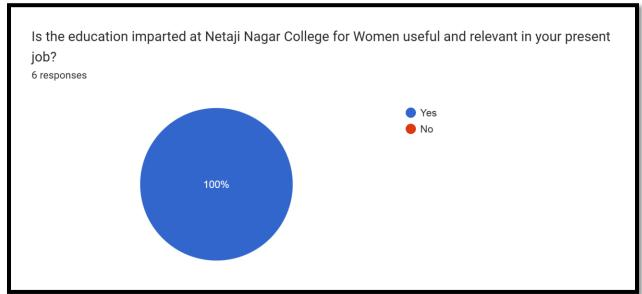


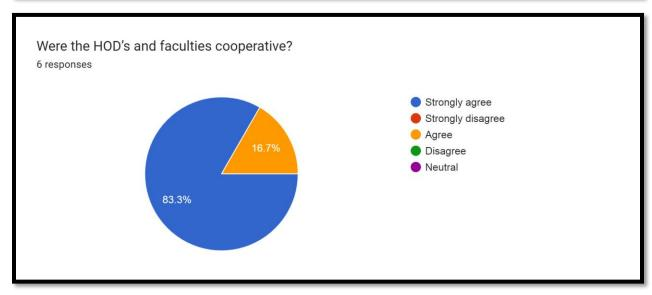






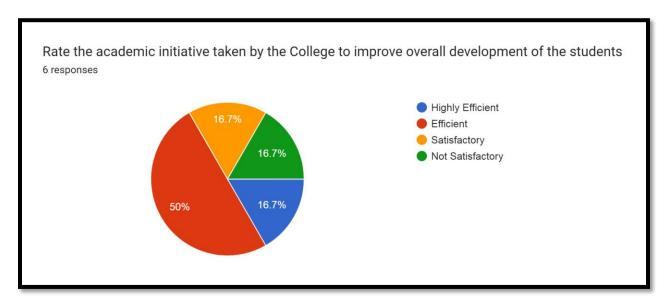


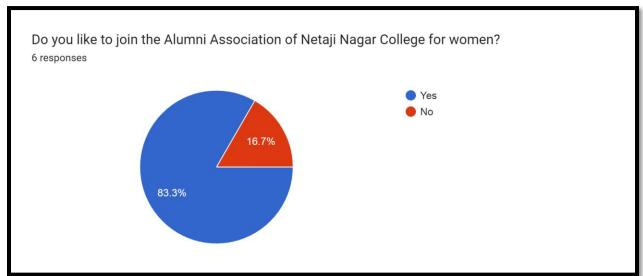


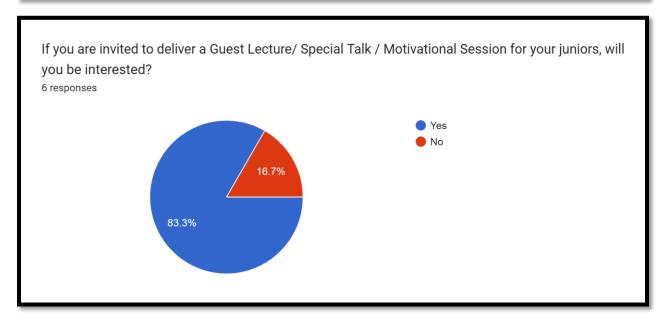




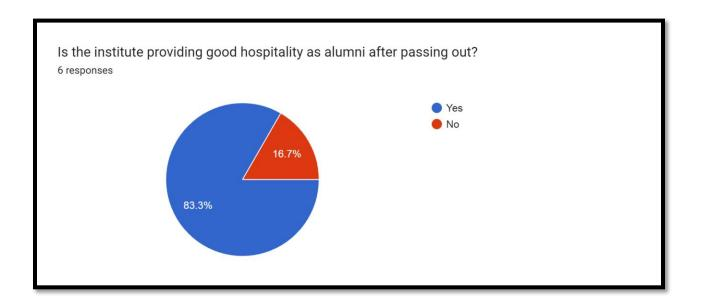














# FEEDBACK ANALYSIS REPORT AND ACTION TAKEN-ALUMNI FEEDBACK 2022-23 ANALYSIS REPORT

## Feedback responses of Six (06) Alumni in (%)

#### Table 01

Sl No.	Attributes	Excellent	Very	Good	Fair	Poor
			Good			
1.	Library facilities	0	0	50	16.7	33.3
2.	Computer,	16.7	16.7	33.3	0	33.3
	Internet/WiFi					
	facilities					
3.	Sports and	0	16.7	50	16.7	16.7
	extracurricular					
	facilities					
4.	Laboratories &	0	33.3	33.3	16.7	16.7
	equipment facilities					

#### Table 02

Sl No.	Attributes	Highly Efficient	Efficient	Satisfactory	Not
					Satisfactory
1.	Academic initiative	16.7	50	16.7	16.7
2.	Development	16.7	50	0	33.3
	activities				

#### **ACTIONS TAKEN**

- 1. Regular maintenance of the washrooms has been taken care of.
- 2. Laboratory is provided with adequate funding.
- 3. Library Catalogue has been updated in KOHA and N-List subscription has been purchased.